SPECIFICATION SHEET

2 Drawer Sink Provision Base Cabinet with Inlay Rails Code: MK120-CIR



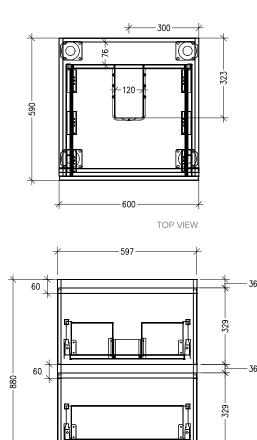
Features

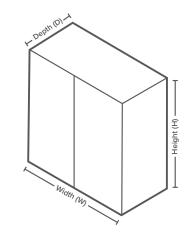
- 2 Drawer Sink Provision Base Cabinet
- Cabinet with Inlay Rails
- Laminate Woodgrain & Solid Colours on MR Board
- **Default Dimensions** (as pictured): W600 x H880 x D590

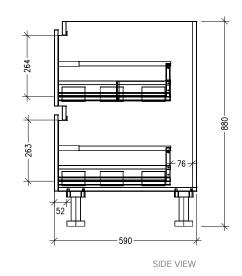
Variable Dimensions: Width: 600-900mm Depth: 520-650mm

Note: For measurements outside the variable dimensions, please contact us.

Note: All measurements shown are in millimetres. Sizes are nominal.









Head Office: 30 Mill Road, Whanganui 0800 122 522 | sales@smartcab.co.nz www.smartcab.co.nz

600

FRONT VIEW

20

Technical Details